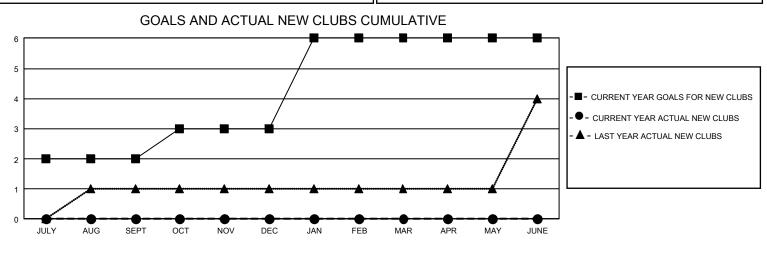


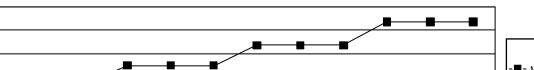
## GAT MONTHLY MEMBERSHIP PROGRESS REPORT

GMT Constitutional Area 4, Group J

REPORT DOES NOT INCLUDE CLUBS IN UNDISTRICTED AREAS.

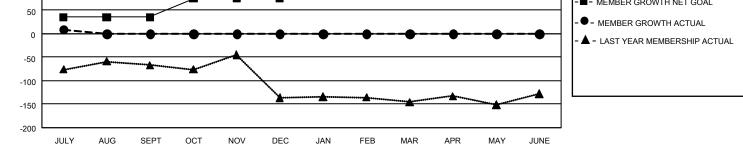
Clubs				Members			
	RESULTS FOR	R 2024-2025		RESULTS FOR 2024-2025			
QUARTER	NEW CLUB GOAL	NEW CLUBS	DROPPED CLUBS	QUARTER	IBER GROWTH NET GOAL	MEMBER GROWTH ACTUAL	DROPPED MEMBERS ACTUAL (including transfers)
JULY/AUG/SEPT	6	0	3	JULY/AUG/SEPT	35	29	19
OCT/NOV/DEC	3	0	0	OCT/NOV/DEC	40	0	0
JAN/FEB/MAR	9	0	0	JAN/FEB/MAR	43	0	0
APR/MAY/JUNE	0	0	0	APR/MAY/JUNE	50	0	0





GOALS AND ACTUAL MEMBERS CUMULATIVE





	10 CLUBS OF 146 ADDED 1 OR MORE NEW MEMBERS	GENDER DISTRIBUTION		
		MALE	2,019 (53.34%)	
		FEMALE	1,765 (46.63%)	
DROPPED MEMBERS		NON BINARY	0 (0.00%)	
DECEASED 4		PREFER NOT TO ANSWER 1 (0.03%)		
0		TOTAL FAMILY UNIT MEMBERS 1,00		
OTHER 15				
19	CUMULATIVE MEMBERSHIP DATA	FAMILY MEMBERS PAYING HA	LF DUES 524	
	0 15	4 0 15 CLICK HERE FOR CUMULATIVE MEMBERSHIP	MORE NEW MEMBERS MALE   FEMALE NON BINARY   4 PREFER NOT TO ANSWER   0 TOTAL FAMILY UNIT MEMBERS   15 CLICK HERE FOR   19 CUMULATIVE MEMBERSHIP	

200 150 100